


Signal spindle screw driving machine

# FEEDMAT FM series



## Easy install on robots, Workcells and lines

Our FEEDMAT FM Series boasts a wealth of proven results for use as robot-mounted screw driving units and automated line units.

Their compact size and light weight provide easy installation and handling, making them extremely effective for automation and reducing labor.

We provide a complete lineup of models to match screw size and work modes.



### **Turn Key Solution**

The package includes all components to feed and drive a screw, allowing immediate use after installation. Near zero integration cost and time. (Standard set contents vary depending on the type.)



### Equipped with Nitto Seiko Screw Driving Motors

Equipped with our KX drivers (AC servo screw driving motors) and NX drivers with torque display.



### Thrust force control

This function performs ideal screw-driving by using a preset optimal thrust force to match the screw type and workpiece.



### Adapt to EtherNet/IP™ with RC77 controller

It's possible to use the EtherNet/ $IP^{\text{TM}}$  and DeviceNet<sup>TM</sup> in addition to CC-Link and Ethernet.




### Lineup Covering All from M1.7 to M8

We provide a wide variety of types with varying screw sizes, driver types and screw holding methods (chuck claws and vacuum suction) to match all of your needs.

We can also handle special requests for machines for all applications such as nut and stud bolt tightening.

#### Model selection chart

Screw nominal dia (mm)



### Servo Z-axis

Vacuum type screw driving unit with the thrust force control function. [Type VZ]

#### Feature

This tool, with thrust force control, provides high-quality screw driving because of optimum thrust force adjustment. Torque and speed are adjusted separately to provide optimal screw driving to match not only characteristics such as material properties, hardness, and thickness, but also working application and location. In comparison with the pneumatic Z-axis, the compact size provides low air consumption and easy maintenance.

#### Specifications of tool unit

,				
Model		FM513VZ		
Applicable	Category	Machine screw, Tapping screw		
screws	Nom Dia.	2~5mm		
(*1, *2)	Length	Max.18mm		
Tightening to	rque (*3)	0.3~3.8N·m		
Driver		KX driver, [NX driver]		
Tightening stroke		50, 100, 150, [200, 250]mm		
screw holding system		Vacuum type		
Error detection		Faulty torque (faulty screw tightening)		
		Low screw in screw feeder		
		Faulty screw height (z-axis encoder pulse)(**4)		
Working air	supply	0.4~0.5MPa		
Power supply(Tool Unit, Screw Feeder)		Single phase 200-230VAC 50/60Hz, [Single phase 100-115VAC 50/60Hz]		
Tool unit weight(*5)		Approx. 7.0kg		
Screw feeder		FF311DR/FF503H		
Controller		RC77-T1/RC75-T1		

[ ]: Optional

- %1) Products will be built up based on specification of screws, therefore it can be used for one kind of screws only.
- ※2) Application range of screws will be changed by type of screw head, or size. Please contact us to make sure for it.
- ※3) The type of driver varies depending on target torque.
- \*4) It can be detected more than 2mm the faulty screw height. And also another high accuracy type of sensor is available to mount in option.
- %5) It's a mass (weight) when the stroke is 100mm, and it isn't include the feeder and controller

#### Specifications of controller

[ ]: Optional

Terminal box

50st

150st

498

548

598

Model	RC77-T1	RC75-T1		
Supply voltage	Single phase 200-230VAC 50/60Hz,	[Single phase 100-115VAC 50/60Hz]		
Robot movement	PTP, Semi-clos	ed loop control		
Position feedback	Incremental valu	e encoder system		
Communication port for operation panel	Ethernet	RS-422		
Memory	Memory backup	Flash memory backup		
External input (*1, *2)	Standard user port, 16 points. [Add	litional 32 external points available]		
External output (*1, *2)	Standard user port, 16 points. [Additional 32 external points available]			
Field network	Ethernet, EtherNet/IP™, [CC-Link, DeviceNet™] [CC-Link]			
Teaching method	MDI, Remote teaching, Direct teaching			
Point control	Max.∶1,000 points			
PLC program	Ladder diagram steps is 1500k which is include 26k steps for system	Ladder diagram steps is 16k which is include 13k steps for system		
Outside dimensions(W×H×D)	200×210×325mm	170×210×270mm		
Weight	Approx. 8.0kg Approx. 6.5kg			
Operation panel	[Handy type touch panel (with Emargency switch and Dead-man's switch)], Pendant can be used as manual control panel			
Operation parier	Connection cable: RC77(4.5m), RC75(3m)			
PC software	[KV STUDIO (Ver10.01 or later)] (*3)	[GX Developer or GX Works (Ver.2 or later)] (**4)		

%1) External input/output may be used as a screw-driving system depending on the device configuration.

Prevent thread

breakage

Reduction of

impact

\*2) PNP type also available. (Need to specify at order timing. NPN or PNP.)

※3) KV STUDIO is a product by KEYENCE.

(146.6) 76.5

KX driver

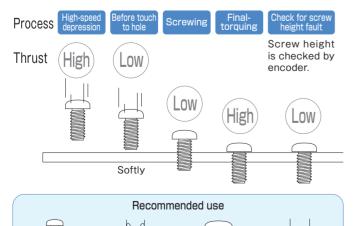
■ Tool unit outside dimension drawing Unit:mm

Vacuum

«4) GX Developer and GX Works are products of Mitsubishi Electric.

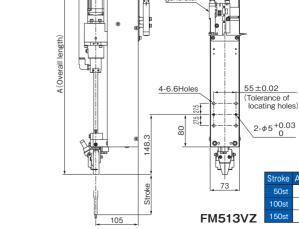
#### Thrust control function

Self tapping



Prevention of

bit camout



#### Feature

Screws are held in the screw guide by air suction. This type is highly versatile, making it perfect for tightening in narrow spaces, countersunk holes, and uneven surfaces.

#### Specifications of tool unit

[ ]: Optional

Model		FM312V	FM513V	FM810V-01	FM810V-02	
Applicable	Category		Machine screw, Tapping screw		Hexagon bolt	
screws	Nom Dia.	1.7~3mm 2~5mm		5~8mm		
(*1, *2)	Length	Max, 10mm	Max, 18mm	Max,30mm		
Tightening to	rque(*3)	0.1~1.5N·m	0.3~3.8N·m	4~22	2N·m	
Driver			KX driver, [	NX driver]		
Tightening s	troke	50, [75, 100]mm	50, [75, 100]mm 50, 100, 150, [200, 250]mm 100, 150, 200, [250]mm			
Screw holding system			Screw guide vacuum type			
Error detection		Faulty torque (faulty screw tightening)				
		Low screw (in screw feeder)		Low screw (in screw feeder)		
		Faulty screw height (Photoelectric sensor)(**4)		[Faulty screw height (proximity sensor)] (*4)		
Working air s	supply		Clean air from (	n 0.4 to 0.5 MPa		
Power supply Single phase 200-230VAC 50/60Hz, (Tool Unit, Screw Feeder) [Single phase 100-115VAC 50/60Hz]		·	Single phase 200VAC 50 or 60Hz, [others than 200VAC]			
Tool unit weight(*5) Approx. 5		Approx. 5.0kg	Approx. 6.0kg	Approx. 14.0kg	Approx. 15.5kg	
Screw feeder FF311DR/FF503H		R/FF503H	FF8	01H		
Controller		SD75-T1				

<sup>\*\*1)</sup> Products will be built up based on specification of screws, therefore it can be used for one kind of screws only.
\*\*2) Application range of screws will be changed by type of screw head, or size.
Please contact us to make sure for it.
\*\*3) The type of driver varies depending on target torque.
\*\*4) It can be detected more than 2mm the faulty screw height. And also another high accuracy type of sensor is available to mount in option.
\*\*5) It's a mass when the stroke is 100mm, however it be 50mm stroke for FM312VZ, and these aren't include the feeder and contoller.

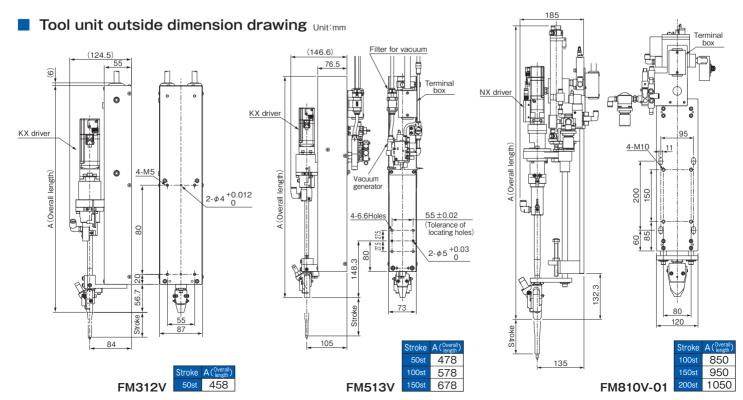
#### Specifications of controller

-	1:	Op	tio	nai
				_

Model	SD75-T1
Supply voltage	Single phase 200-230VAC 50/60Hz, [Single phase 100-115VAC 50/60Hz]
Communication port for operation panel	RS-422
Memory	EEPROM
External output (*1, *2)	Standard user port, 2-pos. [I/O addition possible]
External output (*1, *2)	Standard user port, 4-pos. [I/O addition possible]
Field network	[CC-Link]
PLC program	25K steps (including 5K steps used for the system)
Outside dimensions (W×H×D)	110×210×270mm
Weight	Approx. 3.0kg
Operation panel	[Handy type touch panel] Connection cable:3m
PC software	[GX Developer or GX Works (Ver.2 or later)] (*3)



- \*1) External input/output may be used as a screw-driving system depending on the device configuration.
- ※2) PNP type also available. (Need to specify at order timing. NPN or PNP.)
- \*3) GX Developer and GX Works are products of Mitsubishi Electric.



#### Feature

Screws are held mechanically. This type features are a simple and low-cost structure. It is perfect for flat workpieces with no uneven surfaces or obstructions.

#### Specifications of tool unit

[ ]: Optional

Model		FM510C	FM810C-01	FM810C-02			
Applicable	Category	Machine screw,	, Tapping screw	Hexagon bolt			
screws	Nom Dia.	2~5mm	5~8mm				
(*1, *2)	Length	Max. 20, [25] mm	Max.30, [40]mm				
Tightening to	orque(*3)	0.3~4N·m	4~22	2N·m			
Driver			KX driver, [NX driver]				
Tightening s	troke	50, 100, [150]mm	100, 150, 200mm				
Screw holding system		Chuck type					
Error detection		Faulty torque (faulty screw tightening)					
		Low screw (in screw feeder) Low screw (in screw feeder)					
		[Faulty screw height (proximity sensor)] (#4)					
Working air	supply		Clean air from 0.4 to 0.5 MPa				
Power supply		Single phase 200-230VAC 50/60Hz,	Single phase 200VAC 50 or 60Hz,				
(Tool Unit, Screw Feeder)		[Single phase 100-115VAC 50/60Hz]	[others than 200VAC]				
Tool unit we	ight(%5)	Approx. 4.5kg	Approx. 14.0kg	Approx. 15.5kg			
Screw feeder		FF311DR/FF503H	FF801H				
Controller SD75-T1							

<sup>\*\*1)</sup> Products will be built up based on specification of screws, therefore it can be used for one kind of screws only.
\*\*2) Application range of screws will be changed by type of screw head, or size.
Please contact us to make sure for it.
\*\*3) The type of driver varies depending on target torque.
\*\*4) It can be detected more than 2mm the faulty screw height.
\*\*5) It's a mass (weight) when the stroke is 100mm, and it isn't include the feeder and controller.

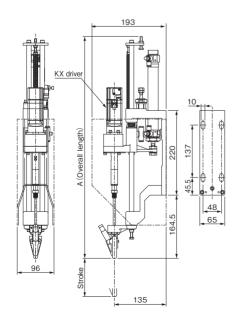
#### Specifications of controller

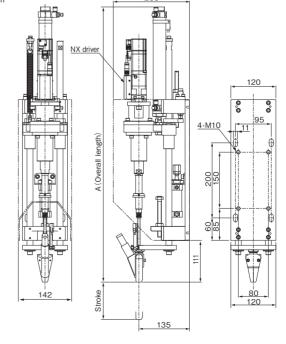
Model	SD75-T1
Supply voltage	Single phase 200-230VAC 50/60Hz, [Single phase 100-115VAC 50/60Hz]
Communication port for operation panel	RS-422
Memory	EEPROM
External output (*1, *2)	Standard user port, 2-pos. [I/O addition possible]
External output (*1, *2)	Standard user port, 4-pos. [I/O addition possible]
Field network	[CC-Link]
PLC program	25K steps (including 5K steps used for the system)
Outside dimensions (W×H×D)	110×210×270mm
Weight	Approx. 3.0kg
Operation panel	[Handy type touch panel] Connection cable:3m
PC software	[GX Developer or GX Works (Ver.2 or later)] (*3)



- \*1) External input/output may be used as a screw-driving system depending on the device configuration.
- \*2) PNP type also available. (Need to specify at order timing. NPN or PNP.)
- ※3) GX Developer and GX Works are products of Mitsubishi Electric.

#### ■ Tool unit outside dimension drawing Unit:mm





[ ]: Optional

	Stroke	A(Overall)
	100st	733
	150st	833
1	200st	933

Stroke	A (Overall)
50st	528
100st	578

#### ■ Device configuration(FM513VZ)

### Screw driver controller External I/O cable Sensor cable (only case of NX driver) Power cable Motor cable, Encoder cable Z-axis servo moter, Encoder and brake cables Operation panel (Option) Controller box Air hose(Provided by customer) Tool unit External signal cable (Option) **■8** •• • Power Power cable Screw feeder Signal cable Air supply 0.4MPa or more Air hose (Provided by customer) Screw feeding hose

#### Standard length of cable

Layout	Length
Tool unit ⇔ Screw driver controller	4m
Tool unit ⇔ Control box	4m
Control box ⇔ Screw feeder	3m
Control box ⇔ Screw driver controller	4m
Screw feeder ⇔ Tool unit	3m


#### Exampl of machine configuration for FM513V



The device in the photo is an example of the configuration

#### Usage example

It's possible to mount for Yθ (linear & swivel) type and XY (cartesian) type, also articulated robot by other company.



Case of XY (cartesian) robot



Case of Y0 (linear & swivel) robot

\*For more information, see our website or contact the nearest sales office

For introduction movie, go into here



### NITTOSEIKO CO.,LTD.

Assembly Machine Division / Shiroyama Plant **Global Sales Section** 

2, Shiroyama-chou, Ayabe-city, Kyoto 623-0003, Japan TEL:+81-773-42-1290 FAX:+81-773-45-3680 URL:https://www.nittoseiko.co.jp/

- Specifications and other matters are subject to modifications for performance
- improvements without notice.

  •Unique nouns like the product name indicated in this brochure are registered
- or not registered trademark of each company.

  ●EtherNet/IP™ is a trademark of ODVA.

  ●DeviceNet™ is a trademark of ODVA.